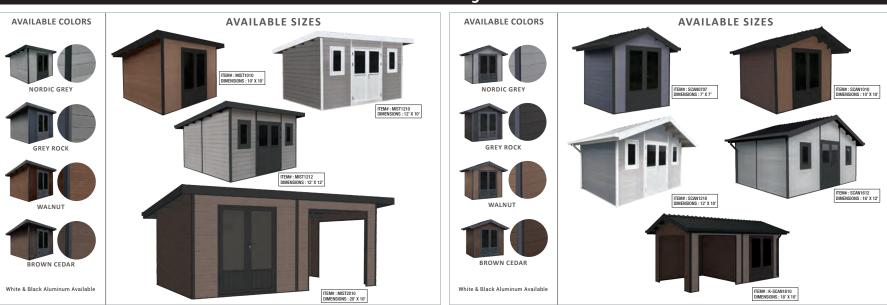
## **CABANONS 2024 - OVERVIEW**



#### The Mirage



The Mistral The Scandinave



### OUR COMPOSITE SHEDS: MUCH MORE THAN SIMPLE SHEDS!

Discover our high-end collection of co-extruded composite sheds, an elegant and durable solution for all your outdoor storage needs. With three models available in a variety of sizes and colors, the MIRAGE, MISTRAL, and SCANDINAVIAN will exceed all your expectations.

The MIRAGE combines modern aesthetics with a robust design of contemporary and sleek elegance. Its sturdy construction is capable of supporting up to 20lb/ft² on its roof. Admire its beauty and enjoy its exceptional durability.

The MISTRAL embodies contemporary refinement with its lean-to roof. Its large double glazed smoked thermal doors flood the interior with natural light, adding a touch of sophistication to your storage space. Integrated gutters ensure efficient rainwater management, protecting your shed from the detrimental effects of moisture.

The SCANDINAVIAN elegantly revisits the classic style with its gable roof. Offering spacious storage space, it will meet all your storage needs. The tinted thermal glass windows add a subtle touch of elegance, while the latches on each window provide additional security for your precious belongings.

Thanks to our advanced co-extruded composite manufacturing technology, these sheds offer remarkable lifespan longevity of 10 years, allowing them to preserve their radiant beauty over time.



# FIBERWOOD SHEDS – UNBEATABLE DESIGN

Leader in composite sheds, FIBERWOOD continues to innovate by offering you sheds that will meet and even exceed your expectations.

Available in various models, from simple storage to a secondary living space, our sheds will stand out first and foremost for their incomparable styles and designs, but also because our design teams have not overlooked anything in their designs.

#### SEE THE DIFFERENCE

One of the main advantages of FIBERWOOD composite sheds is their structure and solidity once they are assembled.

Designed to cope with our North American climatic conditions, our sheds will offer you peace of mind by their conception as well as the little maintenance they will require over time.



#### **ROOF**

- ✓ PVC + ASA panel Heat resistant and perfectly waterproof and has a UV protection.
- ✓ Structure of the roof in high quality extruded aluminum.

### **CORNICE, GUTTER AND VENTILATION**

- ✓ All our sheds are equipped with an extruded aluminum cornice directly on the roof structure to give a perfectly integrated fascia to your shed. Gutters and downspouts are included in all our models with the exception of the Mirage.
- ✓ All our sheds except Mirage are equipped with ventilation grilles to allow good air circulation inside the shed.

#### **WALLS**

- ✓ High quality aluminum structure.
- ✓ FIBERWOOD composite with PROSHIELD PREMIUM protection.
- ✓ Wall height from 78" to 120" depending on the model.
- ✓ High-caliber aluminum floor rail.
- U-shaped corner and H-structure crossbeam to reinforce walls and roof structure.

#### **ALUMINUM DOORS**

- ✓ High quality aluminum double doors and panels.
- ✓ All our doors are 79" high with threshold.
- ✓ All our doors are also equipped with anti-theft hinges with automatic closing for security and peace of mind.
- ✓ PVC weatherstripping.
- ✓ All handles have locks with keys.

#### **WINDOWS**

- ✓ High quality aluminum structure.
- ✓ Opening system on each window with lock for security.
- ✓ Tinted acrylic windows on our Mirage model and thermos glasses on all our other models.













# When Modernism and Robustness Meet

With a Contemporary and Refined Style, the MIRAGE Shed is a Sure Hit.

Built to last, the Mirage has been designed very robustly. This shed features high quality FIBERWOOD and aluminum coextrusion composite, large double doors and abundant windows on 3 sides at the top of the shed.

#### Made to Last

Profiled beam in galvanized steel, roof in galvanized steel with powder coating, wall in coextrusion panel with our PROSHIELD PREMIUM protection, doors with aluminum frame with composite panel and PU steel and windows in PC sheets.

Composite boards with PROSHIELD PREMIUM protection:

- ✓ Resists rot and mildew;
- ✓ Resistant to insect, fungus, shock and stains;
- ✓ Rot-proof boards therefore insensitive to humidity, rays and temperature changes.

Its sturdy construction is capable of supporting up to 20lb/ft<sup>2</sup> on its roof.

The Mirage is offered with a full 10-year warranty and will last over time.

**3 sizes available:** This model is available in three sizes: 7' x 7', 9' x 7' and 11' x 7'. An ideal outdoor storage solution for all your garden tools and equipment, garden furniture, barbecues, bicycles, pool pump & accessories and much more!

**Security:** In terms of security, the MIRAGE is equipped with self-closing door hinges and a door lock with key.



### Easy to Install and Maintain

Our FIBERWOOD sheds are all designed in a modular way, so no adjustment or cutting will be required.

With only simple tools, 2 workers can complete the assembly in half a day.

The installation of the shed must be done on a solid leveled base. Concrete slab, asphalt driveway, paving stone or slabs, wood or composite terrace, several options are available to you.

Our sheds are all delivered on pallets.

Bilingual assembly instructions are simple and clear.

Very easy to maintain: no oil, paint or stain is required over time.

10-year warranty on the composite boards, aluminum, hardware, and accessories.



### **Available Sizes and Specifications**







ITEM	K	K-MIRA-0707					
I I EIVI	WIDTH	DEPTH	HEIGHT				
Actual Dimensions	6.92'	6.97'	87.48''				
Dimensions of base required	7.78'	7.32'	Х				

ITEM	K-MIRA-0907					
IIEWI	WIDTH	DEPTH	HEIGHT			
Actual Dimensions	9.20'	6.97'	87.48"			
Dimensions of base required	9.89'	7.33'	Х			

ITEM	K	K-MIRA-1107					
IIEW	WIDTH	DEPTH	HEIGHT				
Actual Dimensions	11.38'	6.97'	87.48"				
Dimensions of base required	11.91'	7.33'	Х				

#### **BUNDLE INFORMATIONS**

K-MIRA-0707		DIMENSIONS		WEIGHT/LBS	DESCRIPTION	
K-WINA-0101	WIDTH	LENGTH	HEIGHT	WEIGHT/EBS	DESCRIPTION	
MIRA-0707-1-3	6.46'	2.33'	1.05'	418	WPC Boards	
MIRA-0707-2-3	7.38'	2.30'	0.62'	108	Windows, doors and other accessories	
MIRA-0707-3-3	7.38'	3.02'	0.13'	48	Roof	

K-MIRA-0907		DIMENSIONS		WEIGHT/LBS	DESCRIPTION
K-WIINA-0901	WIDTH	LENGTH	HEIGHT	WEIGHT/EBS	DESCRIP HON
MIRA-0907-1-3	6.46'	2.33'	1.18'	493	WPC Boards
MIRA-0907-2-3	7.38'	2.59'	0.62'	114	Windows, doors and other accessories
MIRA-0907-3-3	7.38'	3.02'	0.13'	64	Roof

K-MIRA-1107		DIMENSIONS		WEIGHT/LBS	DESCRIPTION	
K-WIIKA-1101	WIDTH	LENGTH	HEIGHT	WEIGHT/LB3	DESCRIPTION	
MIRA-1107-1-3	6.46'	2.33'	1.28'	572	WPC Boards	
MIRA-1107-2-3	7.38'	2.59'	0.62'	121	Windows, doors and other accessories	
MIRA-1107-3-3	7.38'	3.02'	0.13'	79	Roof	

### **Available Colors**






### **Components**



- Roof: galvanized steel with powder coating or PVC
- 2 Beam: Aluminum profile
- 3 Wall: Co-extrusion panel
- 4 Door: Aluminum frame and panel
- **5** Window : Tinted acrylic glass





## Contemporary Skillion Roof Shed – A Must

Modern and contemporary, this skillion roof shed will fit perfectly into your outdoor layout. With its composite co-extrusion and high quality aluminum, large double thermos smoked glass doors, integrated gutters and impeccable finish, this shed will stand out in your yard.

In addition to its impeccable aesthetics, this shed boasts remarkable durability through its design and the use of high-quality materials.

## Solid Structure and Materials that Stand the Test of Time

Built to last over time just like your home, our engineers have designed the Mistral to withstand our harsh North American climatic conditions.

Composite boards with PROSHIELD PREMIUM protection:

- ✓ Resists rot and mildew;
- ✓ Resistant to insects, fungi, shocks and stains;
- ✓ Rot-proof boards therefore insensitive to humidity, rays and temperature changes.

High quality aluminum procuring a solid metal that does not rust over time.

Its sturdy construction is capable of supporting up to  $25lb/ft^2$  on its roof.

Premium modular design.

#### Security

As for the security component, we have equipped the MISTRAL with self-closing door hinges and door locks with key. Models with windows also have latches on each of them. The Mistral's thermos windows and doors are also made of tempered glass to avoid any possible injury if broken.









### Easy to Install and Maintain

Our FIBERWOOD sheds are all designed in a modular way, so no adjustment or cutting will be required.

With only simple tools, 2 workers can complete the assembly in 1 day.

The installation of the shed must be done on a solid leveled base. Concrete slab, asphalt driveway, paving stone or slabs, wood or composite terrace, several options are available to you.

Our sheds are all delivered on pallets.

Bilingual assembly instructions are simple and clear.

Very easy to maintain: no oil, paint or stain is required over time.

10-year warranty on the composite boards, aluminum, hardware, and accessories.



### **Available Sizes**











### **Available Colors**

Note: White aluminum on request only



Nordic Grey Boards

Black Aluminum



Walnut Boards

Black Aluminum



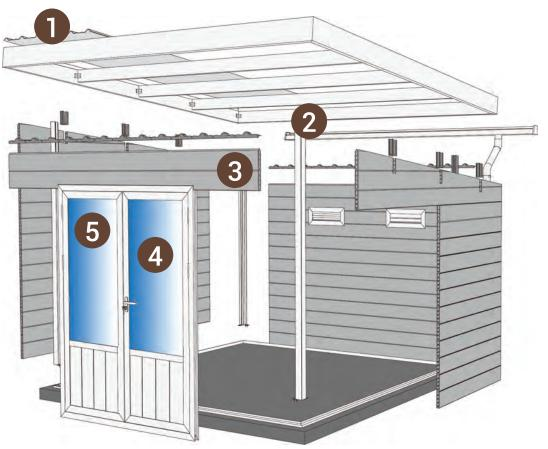
Black Aluminum





Black Aluminum

### **Components**



- Roof: PVC
- 2 Beam: aluminum
- 3 Wall: co-extrusion composite panel
- 4 Door: aluminum frame and panel
- **5** Windows: thermos tempered glass















**Technical Features** 

#### **SPECIFICATIONS**

ITEM	MIST1010			MIST1210			MIST1212			MIST2010		
11 2141	WIDTH	DEPTH	HEIGHT									
Actual Dimensions	9.91'	9.42'	7.78'	12.67'	9.58'	7.81′	12.67'	12.67'	8.31'	19.71′	9.42'	8.28'
Dimensions of base required	11.91′	11.14′	X	14.67'	11.42'	X	14.67'	14.54'	Χ	21.41′	11.14'	Х

#### **BUNDLE INFORMATIONS**

ITEM		WEIGHT/LBS		
I I EIVI	WIDTH	LENGTH	HEIGHT	WEIGHT/LB3
MIST1010	12.14'	3.64'	2.00'	1540
MIST1210	14.86′	3.64'	1.87'	1782
MIST1212	14.86′	3.64'	2.00'	2178
MIST2010	12.14'	3.64'	2.72'	2376



## A Shed with a Gable Roof – A Classic

A redesigned classic, this 2-sided roof shed will bring beauty to any backyard while offering the most spacious and optimal storage space.

Like all our sheds, the SCANDINAVIAN is made of high quality FIBERWOOD coextrusion and aluminum composite. It has large smoked glass double doors and integrated gutters. The careful consideration of its aesthetics and finishing results in a shed that is visually appealing, while its strength is derived from meticulous design and the use of high-quality materials.

# Solid Structure and Materials that Stand the Test of Time

Built to last over time just like your home, our engineers have designed the Scandinavian to withstand our harsh North American climatic conditions.

Composite boards with PROSHIELD PREMIUM protection:

- ✓ Resists rot and mildew;
- ✓ Resistant to insects, fungi, shocks and stains;
- ✓ Rot-proof boards therefore insensitive to humidity, rays and temperature changes.

High quality aluminum procuring a solid metal that does not rust over time.

Its sturdy construction is capable of supporting up to  $25lb/ft^2$  on its roof.

Premium modular design.

#### Security

As for the security component, we have equipped the SCANDINAVIAN with self-closing door hinges and door locks with key. Models with windows also have latches on each of them. The Scandinavian's thermos windows are also made of tempered glass to avoid any possible injury if broken.







### Easy to Install and Maintain

Our FIBERWOOD sheds are all designed in a modular way, so no adjustment or cutting will be required.

With only simple tools, 2 workers can complete the assembly in 1 day.

The installation of the shed must be done on a solid leveled base. Concrete slab, asphalt driveway, paving stone or slabs, wood or composite terrace, several options are available to you.

Our sheds are all delivered on pallets.

Bilingual assembly instructions are simple and clear.

Very easy to maintain: no oil, paint or stain is required over time.

10-year warranty on the composite boards, aluminum, hardware, and accessories.



### **Available Sizes**















### **Available Colors**

Note: White aluminum on request only



Nordic Grey Boards

Black Aluminum



Walnut Boards

Black Aluminum



Black Aluminum



Brown Cedar Boards

Black Aluminum



### **Components**





2 Beam: aluminum

3 Wall: co-extrusion composite panel

4 Door: aluminum frame and panel

**5** Windows: thermos tempered glass

















**Technical Features** 

#### **SPECIFICATIONS**

ITEM	SC	CAN07	07	SC	CAN10	10	SO	CAN12	10	so	CAN16	12	K-S	CAN18	310
I I LIVI	WIDTH	DEPTH	HEIGHT	WIDTH	DEPTH	HEIGHT	WIDTH	DEPTH	HEIGHT	WIDTH	DEPTH	HEIGHT	WIDTH	DEPTH	HEIGHT
Actual Dimensions	7.68'	6.69'	8.60'	9.16'	9.16'	8.86′	12.60'	9.16'	9.48'	16.34'	12.66′	10.17'	16.86′	9.16'	9.48'
Dimensions of Base Required	9.62'	7.71′	х	11.07′	11.91′	х	14.64'	11.91′	х	18.37'	14.70'	х	18.77'	11.10′	х

### **BUNDLE INFORMATIONS**

ITEM	ITEM DIMENSIONS						
	WIDTH	LENGTH	HEIGHT	WEIGHT/LBS			
SCAN0707	7.87'	3.64'	2.36'	1452			
SCAN1010	12.14'	3.64'	2.00'	1782			
SCAN1210	12.80'	3.64'	2.00'	2134			
SCAN1612	16.50'	3.64'	2.59'	2772			

K-SCAN1810		DIMENSIONS		WEIGHT/LBS	DESCRIPTION	
K-SCANTOTO	WIDTH	LENGTH	HEIGHT	WEIGITI/EDS	DESCRIPTION	
SCAN1810-1-2	9.32'	3.64'	2.03'	2618	WPC Boards	
SCAN1810-2-2	18.83'	1.35'	0.85'	990	Windows, doors, roof and other accessories	

### AN ENVIRONMENTALLY-FRIENDLY PRODUCT: OUR GOAL, **OUR COMMITMENT**

### The perfect alliance between natural beauty and environmental commitment

Did you know that, according to statistics, approximately 1 million plastic bottles are consumed worldwide every minute? In the face of this alarming reality, finding sustainable solutions to reduce our ecological footprint has become more crucial than ever. Thankfully, our FIBERWOOD composite boards provide a tangible answer to this significant issue.

Made from 90% recycled wood and plastic particles, our FIBERWOOD composite boards offer an environmentally-friendly choice. By utilizing recycled materials, we effectively decrease the demand for virgin plastic and wood sourced from deforestation. Each FIBERWOOD board plays a part in reducing plastic waste and preserving our valuable forest resources.

What sets our eco-friendly product apart is not only its remarkable 90% recycled content but also its 100% recyclability. This means that when a FIBERWOOD board reaches the end of its lifespan, typically around 30 years, it can be transformed into new materials, preventing it from ending up in landfills and further minimizing our environmental impact.

Additionally, FIBERWOOD composite boards are free from harmful chemicals and Volatile Organic Compounds (VOCs). We prioritize providing a safe and healthy product, ensuring optimal indoor air quality and user well-being. With FIBERWOOD, you can create a living space or outdoor installation without concerns about adverse effects on your health or the environment.

Join us in our unwavering commitment to sustainability and environmental preservation. Make the conscious choice of FIBERWOOD and become part of the global movement towards a more eco-friendly lifestyle. Together, we can construct a better future—one board at a time.

















## Our commitment to our clients and the environment

Our composite is a very high quality product, made with over 90% wood particles and recycled plastic. The manufacture of these boards combines the quality of wood with the durable resistance of plastic and gives rise to a recycled product of very high quality in harmony with our planet. This type of device is therefore part of an ecological and environmentally friendly approach, and makes it possible to manufacture new materials from substances formerly intended for disposal. Durable, these boards have an extremely long lifespan (and are also guaranteed for 30 years) and can themselves be recycled indefinitely.

Embellish your green spaces while protecting them.

- Made with 90% recycled content
- All components of FiberWood boards are 100% recyclable.
- Ontains no harmful chemicals or VOCs
- Does not contain virgin wood
- Made with post-consumer recycled plastic and recycled hard wood























825, Industriel Blvd., Bois-des-Filion, QC, J6Z 4T2 514-360-1866 / 888-360-1866 fiberwood.ca